



Unit: inch (mm)

# **DATA SHEET**

# BAV99

## SURFACE MOUNT SWITCHING DIODES

250mWatts 75 Volts POWER VOLTAGE **FEATURES** 

- · Fast switching speed.
- · Surface mount package Ideally Suited for Automatic insertion
- Electrically Identical to Standard JEDEC
- · High Conductance
- Pb free product are abailable : 99% Sn above can meet Rohs environment substance directive request

# SOT- 23 .006(.15)MAX

#### **MECHANICAL DATA**

Case: SOT-23, Plastic

Terminals: Solderable per MIL-STD-202G, Method 208

Approx. Weight: 8mg Marking Code: JG

#### MAXIMUM RATINGS AND ELECTRICAL CHARACTERISTICS

Ratings at 25°C ambient temperature unless otherwise specified. For capacitive load, derate current by 20%.

PARAMETER	SYMBOL	BAV99	UNITS
Reverse Voltage	VR	75	V
Peak Reverse Voltage	VRM	100	V
Rectified Current (Average), Half Wave Rectification with Resistive Load and f >=50 Hz	lo	150	mA
Peak Forward Surge Current,1.0us	lғsм	2.0	Α
Power Dissipation Derate Above 25°C	Ртот	250	mW
Maximum Forward Voltage	VF	0.715 @ IF=0.001A 0.855 @ IF=0.01A 1.0 @ IF=0.05A 1.25 @ IF=0.15A	V
Maximum DC Reverse Current at 25V 75V	<b>I</b> R	0.03 2.5	μА
Maximum Junction Capacitance( Notes 1)	C1	1.5	pF
Maximum Reverse Recovery Time (Notes 2)	TRR	4.0	ns
Maximum Thermal Resistance	RθJA	625	°C/W
Junction Temperature Range	TJ	-55 TO +150	°C

NOTE:

1. CJ at VR=0, f=1MHZ

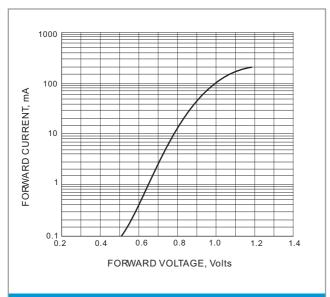
2.From IF=10mA to IR=1mA, VR=6Volts, RL=100 $\Omega$ 

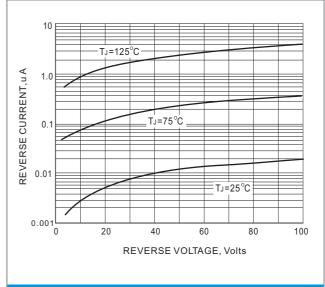


STAD-JAN.18.2005



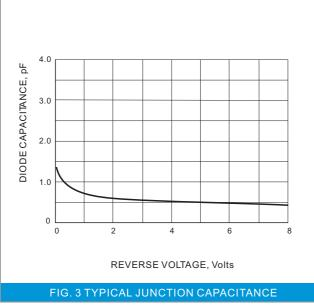






# FIG. 1-TYPICAL FORWARD CHARACTERISTIC





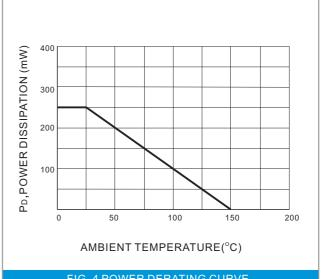


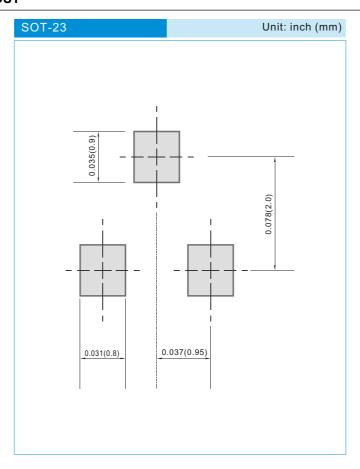
FIG. 4 POWER DERATING CURVE

STAD-JAN.18.2005 PAGE . 2





#### MOUNTING PAD LAYOUT



# **ORDER INFORMATION**

· Packing information

T/R - 12K per 13" plastic Reel

T/R - 3.0K per 7" plastic Reel

## **LEGAL STATEMENT**

# IMPORTANT NOTICE

This information is intended to unambiguously characterize the product in order to facilitate the customer's evaluation of the device in the application. The information will help the customer's technical experts determine that the device is compatible and interchangeable with similar devices made by other vendors. The information in this data sheet is believed to be reliable and accurate. The specifications and information herein are subject to change without notice. New products and improvements in products and product characterization are constantly in process. Therefore, the factory should be consulted for the most recent information and for any special characteristics not described or specified.

# Copyright Pan Jit International Inc. 2003

All rights reserved. Reproduction in whole or in part is prohibited without the prior written consent of the copyright owner.

The information presented in this document does not form part of any quotation or contract. The information presented is believed to be accurate and reliable, and may change without notice in advance. No liability will be accepted by the publisher for any consequence of use. Publication thereof does not convey nor imply any license under patent or other industrial or intellectual property rights.

STAD-NOV.10.2004 PAGE . 3